

SRI SRI SURYADEO SINGH SMRITI
GURUKULAM SARAIDHELA, DHANBAD

SUMMER HOLIDAY ASSIGNMENT (2023 - 24)

Class:- VII

Subject:- Music (1)

प्र०(1):- राष्ट्र गान को पूरा लिखिए।

प्र०(2):- राष्ट्र गीत को पूरा लिखिए।

प्र०(3):- तेरी पनाह में हमें रखना प्रार्थना गीत को पूरा लिखिए।

(Note:- Complete your Summer Holiday Assignment in

A4 sheets and submit it in a stick file.)





Subject: English

1. Write an Essay about any two heritage site of India ,paste picturs and add details regarding it's infrastructure. Decorate your file neatly and make it look eye-catchy.

(Note: use A4 sheets to complete your Holiday assignment and submit it in a stick file.)

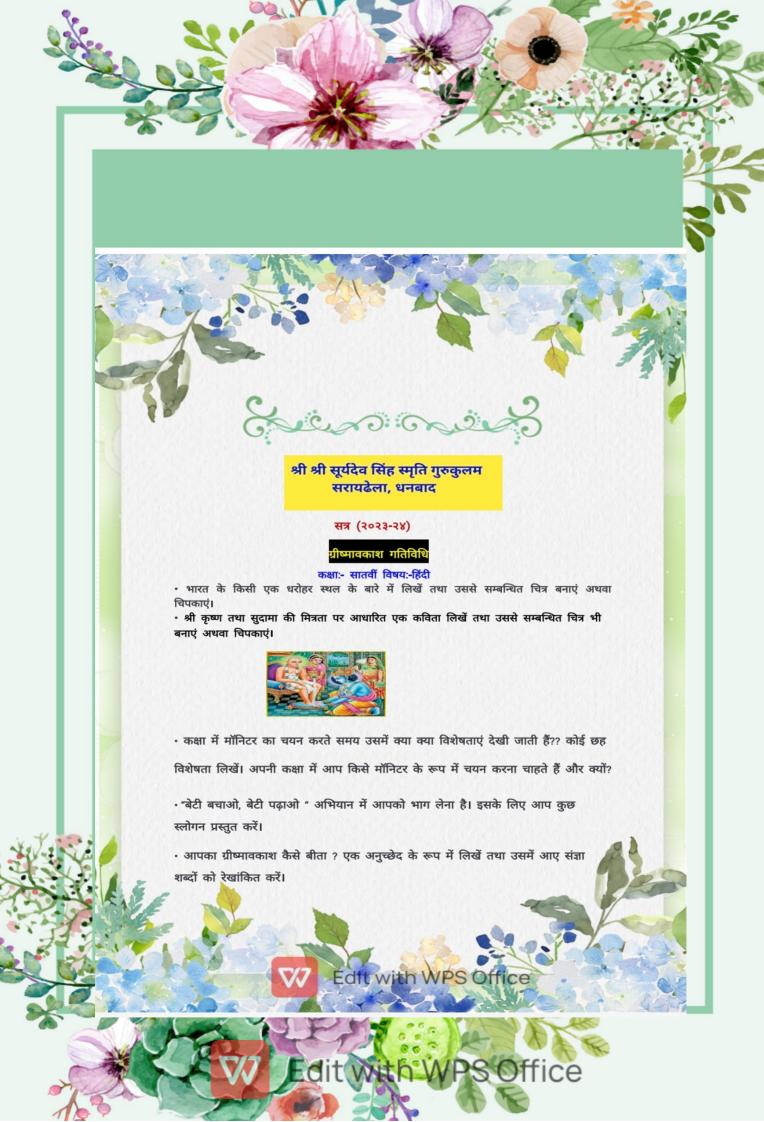
Activity

Your school is organizing a long awaited musical event next month. You have been given the responsibility to design a poster for the event. Design an eye-catching poster and share it with the class. Keep these points in mind while designing the poster:

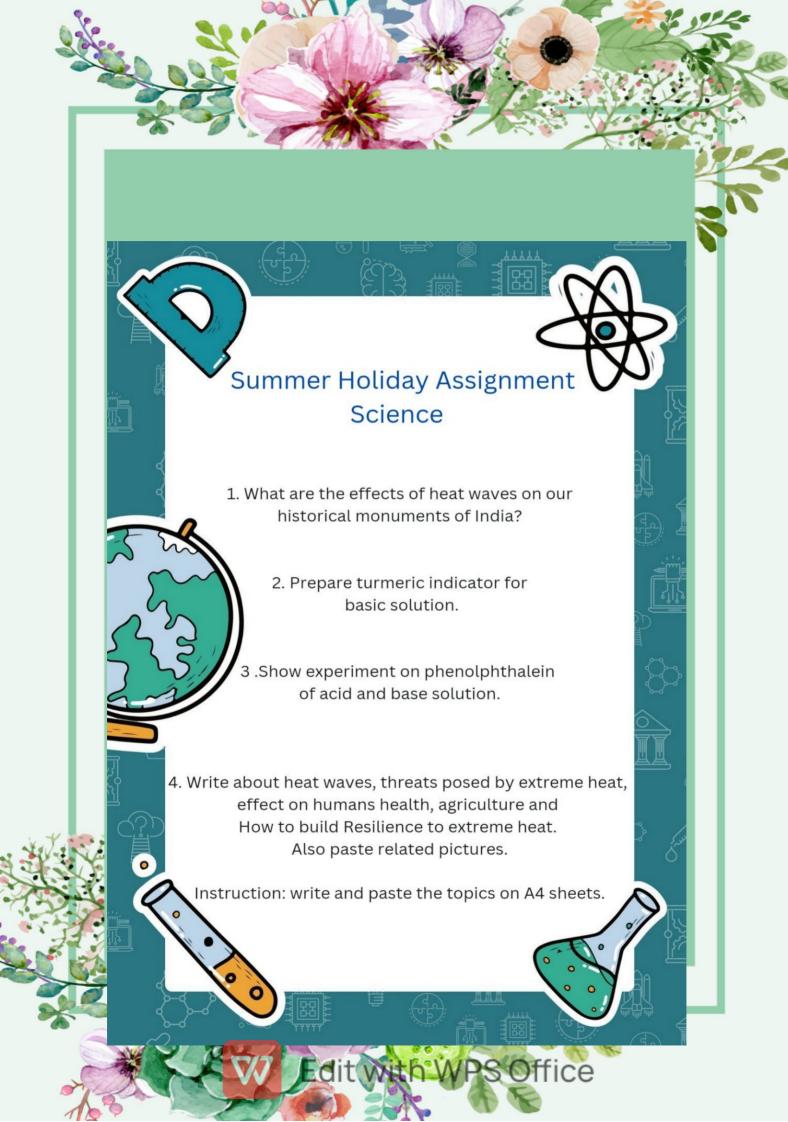
- a) Write a catchy two line slogan announcing the event.
- b) Give the event an interesting name.

(Note: Complete your classwork copies and learn all the chapters)












Dear Students,

This summer holiday homework is based on the topic of Heritage in India which is very much a part of your social sciences curriculum.

Our heritage provides clues to our past and how our society has evolved. It helps us examine our history and traditions and enables us develop an awareness about ourselves. It helps us understand and explain why we are the way we are.



2.What are the sources of information of the medieval period ? Explain with Examples $\,$













Please note that the date of submission for the completed project report is on 24^{th} June 2023. Guidelines to complete your project report

- 1. The project needs to be done individually in a creative and neat
- 2. The project report should be in A-4 size sheets filed together and spiral neatly.
- 3. You can cover/design the cover page as per your liking.
- 4. The Project needs to be handwritten. For diagrams/graphs, use fine tip pencil for neatness. Stick pictures and articles neatly wherever appropriate giving them a fine outline.

- 5. The project should be presented in the following format:
- a. Cover page
- b. Acknowledgement
- c. Index
- d. Introduction (A brief synopsis of your entire project report)
- e. Objective
- f. Survival skills (Methods and Techniques)



