<u>Sri Sri Suryadeo Singh Smriti,</u> <u>Gurukulam, Dhanbad</u>

SUMMER VACCATION HOLIDAY ASSIGNMENT

(Session: 2023-24) Class-5





Subject- English

1. Imagine that you spent a day on the moon.

Answer the following question:

- i. Did you play there describe it _____
- ii. Did you go around and explore the moon?
- iii. what did you find?
- iv. Describe two things that you saw there which are not found on the earth?
- 2. Draw and colour the picture of a sun and a sunflower. Write five lines poem on them.
- 3. The national bravery awards to children are given for five different categories. Write the name of the awards and explain the purpose of the awards.





Subject- Hindi

- 1. प्रतिदिन एक पेज स्लेख लिखे।
- डॉ अंबेडकर पर एक चार्ट तैयार करें जीवनी, समाज के लिए उनका योगदान आदि।
- 3. वृक्षों की उपयोगिता ,वृक्षों का हमारे जीवन में महत्त्व पर लेख लिखे ,चित्र बनाये .
- जीव अभ्यारण और राष्ट्रीय उद्यान के बारे में लिखे और विभीन प्रकार के राष्ट्रीय उदयान का चित्र चिपकायें।
- 5. कक्षा कार्य का अभ्यास करे।

<u> निर्देश:-</u>

- सभी कार्य ए4साइज शीट में करना है और स्टिक फाइल में लगाना है.
- सभी हॉलिडे होमवर्क साफ सुथरा होना चाहिए।
- हॉलिडे होमवर्क के फ्रंट पेज को सुंदर से सजाना है।





Subject- Mathematics

- 1. <u>Activity</u>- Make a multiple of 2, 3, 4, 5, 6, 7, 8, 9, 15, 25 any one of them as assigned according to the given picture.
 - Make a small small cut outs of multiples of any two numbers and paste it on the A4 sheet on stick file. Also write the multiples of the number selected.
 - Make the given numbers according the given picture reference.



- 2. Solve the mental maths given on Pg. no.- 55 & 56 on your notebook.
- 3. Solve all the exercise questions with word problems given on pg. no.- 56, 57 & 58.




Subject- Science

- 1. <u>Activity</u>- Collect and paste 5 different substances were magnets are used and also draw two of them on an A4 size paper.
- 2. Draw the diagram of thematic transportation as shown in the given picture on ¼ chart paper.



- 3. Write all the word meanings of chapter 1, 2,3 and 4. Also learn.
- 4. Learn all the question and answers of chapter 1, 2, 3 and 4.






Subject- Social Science

- 1. On a political map locate all the states with capitals and colour it.
- 2. On a world map mark all the continents and oceans and colour it.
- 3. Draw the five important parallels.
- 4. On a world map locate the seven climatic condition of the world.
- 5. Draw a figure of climate or heat zones of the earth.
- 6. Draw the Meridian of longitude.
- 7. Draw the symbols used in map.
- 8. Draw the figure of sun's ray falling on the earth.
- 9. Draw the figure of the parallels of latitudes.
- 10. Write the word meaning of the following words:-
- a) Hemisphere
- b) Fold mountain
- c) Volcanic mountain
- d) Block mountain
- e) Meander
- f) Humidity
- g) Scale

- h) Torrid zone
- i) Frigid zone
- j) Altitude

Note:- All questions to be done in A4 size sheet and to be attached in stick file





Subject- Art & Craft

CRAFT WORK

STONE ART

Material Required:- Big size stones, febric colours.

Process of making:-

- Collect stones, then make patterns or designs as per your choice using sketch pen.
- Fill it with febric colours as required.



Use the above picture as reference, you can make design as per your choice.


OR

Make a penstand using newspaper or ice-cream stick.

 $\underline{\underline{Note:-}}$ Make any one craft work from the above given.

DRAWING

Draw and colour (using oil pastel or crayon) on an A4 size drawing sheet "A man fishing in pond".





Holiday Assignment (Session - 2023 - 24)

Grade:- 5.

Subject:- Music

प्र॰(1):- तुम्ही हो माता पिता तुम्ही हो प्रार्थना गीत को पूरा

लिखिए।

प्र(2):- तू ही राम है तू रहीम है प्रार्थना गीत को पूरा लिखिए।

INSTRUCTIONS

- 1. All the assignments should be done on an A4 size paper and attached to the stick file.
- 2. Use colourful pencils or crayons as per needed and decorate the front page.
- 3. Assignments should be done neat and clean.
- 4. Attempt all the assignments given.
- 5. Make a separate file for each subject.



